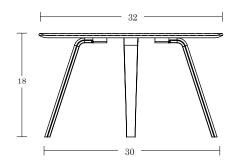
Gemma Table

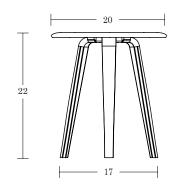
Specifications & Finishes

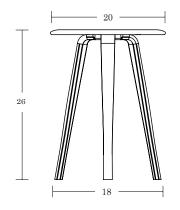




Gemma Wood Base Table







SPECIFICATIONS

Top & Base Finish Options View here

Leland Wood Finishes on Birch View here
Premium Oak View here
Premium Walnut View here

Edges

20" DIA Top, Textured Paint, Waterfall Edge, 32" DIA Top, Up Edge

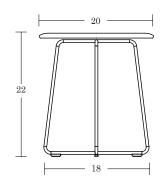
*all textured tops come with waterfall edge

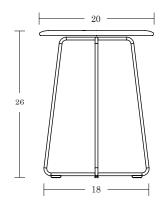
Size Options

32" Round, 18" High 20" Round, 22" High 20" Round, 26" High



32 32 38 39 30 30 30 30





SPECIFICATIONS

Top Finish Options View here

Leland Wood Finishes on Birch Viewhere
Premium Oak Viewhere
Premium Walnut Viewhere
Black or White Textured Paint Viewhere

Edges

20" DIA Top, Textured Paint, Waterfall Edge, 32" DIA Top, Up Edge

*all textured tops come with waterfall edge

Size Options

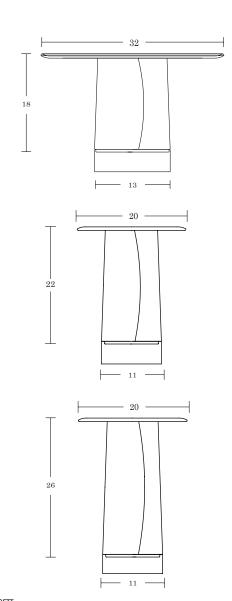
32" Round, 18" High 20" Round, 22" High 20" Round, 26" High

Base Finish Options View here

Powdercoat Finishes Chrome

Gemma

Totem Base Table



SPECIFICATIONS

Top Finish Options View here

Leland Wood Finishes on Birch Viewhere
Premium Oak Viewhere
Premium Walnut Viewhere
Black or White Textured Paint Viewhere

Edges

20" DIA Top, Textured Paints, Waterfall Edge 32" DIA Top, Up Edge
*all textured tops come with waterfall edge

Size Options

32" Round, 18" High 20" Round, 22" High 20" Round, 26" High

Base Finish Options View here

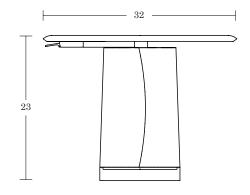
Powdercoat Finishes

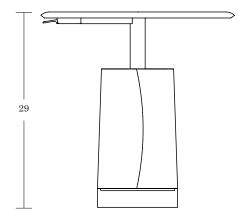
Power Options View here

Dual USB (available on 22" and 26" height totem base)

Gemma

Height Adjustable Totem Base Table





Height Adjustable Totem Base / GETS

SPECIFICATIONS

Top Finish Options View here

Leland Wood Finishes on Birch View here
Premium Oak View here
Premium Walnut View here
Black or White Textured Paint View here

Edge

32" DIA Top, Waterfall Edge

Size Options

32" Round, Height Adjustable Range: 23" High to 29" High

Base Finish Options View here

Powdercoat Finishes

Additional Information

Table height range of 23"- 29" is controlled by depressing a small black lever beneath the surface that activates a pneumatic mechanism.


Wood Finishes on Birch



TRANSPARENT WOOD STAIN OPTIONS ON BIRCH VENEER



SEMI TRANSPARENT WOOD STAIN OPTIONS ON BIRCH VENEER



Quick Links /

View Wood Base Table
View Sled Base Table
View Totem Base Table
View Height-Adjustable Totem Base Table

For SCS certified wood finishes, please refer to the following document: SCS Certified Wood Finishes

Due to limitations of the color printing process these finish samples should be considered representative only. For larger finish samples, please contact Leland Customer Experience at (800) 859-7510.



Premium Oak





Natural White Oak (12)

ik Morel (66M)



Quick Links /

View Wood Base Table View Sled Base Table View Totem Base Table View Height-Adjustable Totem Base Table For SCS certified wood finishes, please refer to the following document: SCS Certified Wood Finishes

Due to limitations of the color printing process these finish samples should be considered representative only.For larger finish samples, please contact Leland Customer Experience at (800) 859-7510.

Gemma

Premium Walnut



Natural Walnut (08M)



Quick Links /

View Wood Base Table View Sled Base Table View Totem Base Table View Height-Adjustable Totem Base Table For SCS certified wood finishes, please refer to the following document: SCS Certified Wood Finishes

Due to limitations of the color printing process these finish samples should be considered representative only. For larger finish samples, please contact Leland Customer Experience at (800) 859-7510.



TEXTURED PAINT





Black Textured (BT)

White Textured (WT)



Quick Links /

View Wood Base Table View Sled Base Table View Totem Base Table View Height-Adjustable Totem Base Table

Alternate laminates available upon request. Please contact Leland Customer Experience at (800) 859-7510. Due to limitations of the color printing process these finish samples should be considered representative only.For larger finish samples, please contact Leland Customer Experience at (800) 859-7510.

Powder Coat







(MSN)



Chrome (C)

(MBS)

*Sled Base Only

TEXTURED POWDERCOAT OPTIONS

(MWL)







White Textured (WT)

(MFO)

Due to limitations of the color printing process these finish samples should be considered representative only.For larger finish samples, please contact Leland Customer Experience at (800) 859-7510.

Quick Links /

View Sled Base Side Chair View Wood Base Side Chair Gemma

Power Options Dual USB (available on 22" and 26" height totem base)





* Cord color coordinates with USB color

Quick Links /

View Wood Base Table View Sled Base Table View Totem Base Table View Height-Adjustable Totem Base Table

5695 Eagle Drive, SE Grand Rapids, Michigan 49512 616-975-9260 lelandfurniture.com