


"As with the Gemma chair, this fully upholstered lounge balances between softness and tension, organic and architectural, and working and relaxing."

Altherr Désile Park



Lounge-worthy Geometry

Gemma Stitch is soft, voluminous, and inviting while echoing sensibilities from the rest of the collection, meaning it can be mixed, matched, and still maintain visual synergy.



A Strapping Addition

Adding the optional strap to the Gemma Stitch Lounge Chair turns any space into a flexible zone. Pull one over and join a group. Take one over to a nearby table




The softly sculptural Gemma Stitch plays off the lightweight and laminar chair, extending the collection into informal collaborative spaces. Gemma Stitch adds a bit of soft architecture to spaces that invites people into a social working environment.



The Soft Side of the Collection

Ideal for low-key spaces, the Gemma Stitch Lounge Chair is architectural softness, defined for today.



RELATED PRODUCTS



Gemma Chair Oak Shell and Base



Gemma Table Height Adjustable Base

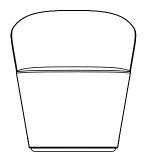


Gemma Table Wood Base



Gemma Table Metal Base

OPTIONS AND DIMENSIONS









Gemma Stitch

W 27 D 26 H 30 SH 18

Gemma Stitch with Handle

W 27 D 26 H 30 SH 18

UPHOLSTERY

View a list of pre-approved textiles here or visit lelandfurniture.com

CERTIFICATIONS



